

### Academic English -2688 Hours

#### **On-Time Completion Rates**

| Calendar Year | Number of Students<br>Who Began Program | Students Available for Graduation | Number of On-Time<br>Graduates | On-Time Completion<br>Rate |
|---------------|---|-----------------------------------|--------------------------------|----------------------------|
| 2020          | 12                                      | 12                                | 9                              | 75%                        |
| 2021          | 29                                      | 29                                | 29                             | 100%                       |

| Student's Initial: | U | ate: |  |
|--------------------|---|------|--|
|                    |   |      |  |

Initial only after you have had sufficient time to read and understand the information.

# <u>Job Placement Rates</u> (includes data for the two calendar years prior to reporting)

| Calendar Year | Number of<br>Students Who<br>Began Program | Number of<br>Graduates | Graduates<br>Available for<br>Employment | Graduates<br>Employed in the<br>Field | Placement Rates<br>% Employed in<br>the Field |
|---------------|--|------------------------|--|---------------------------------------|---|
| 2020          | N/A  | N/A                    | N/A                                      | N/A                                   | N/A   |
| 2021          | N/A  | N/A                    | N/A                                      | N/A                                   | N/A   |

# <u>Gainful Employment Categories</u> (includes data for the two calendar years prior to reporting)

| Calendar Year | Graduate Employed in the Calendar Year Field 20-29 hours Per Week |     | Total Graduates Employed in the Field |
|---------------|---|-----|---------------------------------------|
| 2020          | N/A   | N/A | N/A                                   |
| 2021          | N/A   | N/A | N/A                                   |





| Calendar Year | Graduate Employed in the Field in a Single Position | Graduate Employed in the<br>Field in Concurrent<br>Aggregated Positions | Total Graduates Employed in the Field |
|---------------|---|---|---------------------------------------|
| 2020          | N/A   | N/A   | N/A                                   |
| 2021          | N/A   | N/A   | N/A                                   |

Self- Employed / Freelance Positions

| Calendar Year | Graduates Employed who are Self-<br>Employed or Working Freelance | Total Graduates Employed in the Field |
|---------------|---|---------------------------------------|
| 2020          | N/A   | N/A                                   |
| 2021          | N/A   | N/A                                   |

**Institutional Employment** 

| Calendar Year | Graduates Employed in the Field who are Employed by the Institution, an Employer Owned by the Institution, or an Employer who Shares Ownership with the | Total Graduates Employed in the Field |
|---------------|---|---------------------------------------|
|               | Institution   |                                       |
| 2020          | N/A   | N/A                                   |
| 2021          | N/A   | N/A                                   |

| Student's Initial: |  | Date: |  |
|--------------------|--|-------|--|
|                    |  |       |  |

Initial only after you have had sufficient time to read and understand the information.

# <u>License Examination Passage Rates</u> (includes data for the two calendar years prior to reporting)

| Calendar Year | Number of<br>Graduates in<br>Calendar Year | Number<br>Graduates<br>Taking Exam | Number Who<br>Passed First<br>Available Exam | Number who<br>Failed First<br>Available Exam | Passage Rate %<br>(Total) |
|---------------|--|------------------------------------|--|--|---------------------------|
| 2020          | N/A  | N/A                                | N/A  | N/A  | N/A                       |
| 2021          | N/A  | N/A                                | N/A  | N/A  | N/A                       |

| Student's Initial: | Date: |  |
|--------------------|-------|--|
|                    | <br>  |  |







| Calendar   | Graduates                             | Graduates            | Annual Salar            | ry and Wages F          | Reported Gradu          | uates Employed          | d in the Field                       |
|--|---------------------------------------|----------------------|-------------------------|-------------------------|-------------------------|-------------------------|--------------------------------------|
| Year   | Available for<br>Employment           | Employed<br>in Field | \$20,001 to<br>\$25,000 | \$35,001 to<br>\$40,000 | \$40,001 to<br>\$45,000 | \$45,001 to<br>\$50,000 | No Salary<br>Information<br>Reported |
| 2020   | N/A                                   | N/A                  | N/A                     | N/A                     | N/A                     | N/A                     | N/A                                  |
| 2021   | N/A                                   | N/A                  | N/A                     | N/A                     | N/A                     | N/A                     | N/A                                  |
| Student'   | Student's Initial: Date:              |                      |                         |                         |                         |                         |                                      |
| Initial only after you have had sufficient time to read and understand the information.  |                                       |                      |                         |                         |                         |                         |                                      |
| Cost of Educational Program  |                                       |                      |                         |                         |                         |                         |                                      |
| Total charges for the program for students completing on-time in 2020/2021: \$57,120. Additional charges may be incurred if the program is not completed on-time.  |                                       |                      |                         |                         |                         |                         |                                      |
| Student's Initial: Date:   |                                       |                      |                         |                         |                         |                         |                                      |
| Initial only aft   | er you have had                       | sufficient time      | e to read and u         | nderstand the           | information.            |                         |                                      |
|  |                                       |                      | Federal Stude           | nt Loan Debt            |                         |                         |                                      |
|  | International Sof<br>f Education crit |                      | -                       |                         |                         |                         |                                      |
| Student'   | s Initial:                            |                      |                         | Date:                   |                         |                         |                                      |
| Initial only aft   | er you have had                       | sufficient time      | to read and u           | nderstand the           | information.            |                         |                                      |
| This fact sheet is filed with the Bureau for Private Postsecondary Education. Regardless of any information you may have relating to completion rates, placement rates, starting salaries, or license exam passage rates, this fact sheet contains the information as calculated pursuant to state law.            |                                       |                      |                         |                         |                         |                         |                                      |
| Any questions a student may have regarding this fact sheet that have not been satisfactorily answered by the institution may be directed to the Bureau for Private Postsecondary Education at: P.O. Box 980818, West Sacramento, CA 95798-0818, www.bppe.ca.gov, P: 888.370.7589 or 916.431.6959, F: 916.263.1897. |                                       |                      |                         |                         |                         |                         |                                      |
| I have read and understand this School Performance Fact Sheet. The School Performance Fact Sheet was reviewed and discussed with a school official prior to signing an enrollment agreement.   |                                       |                      |                         |                         |                         |                         |                                      |
| Student  | Name – Print:                         |                      |                         |                         |                         |                         |                                      |
| Stud   | ent Signature:                        |                      |                         |                         | Date:                   |                         |                                      |
| S  | School Official: Date:                |                      |                         |                         |                         |                         |                                      |







#### **Definitions**

- "Number of Students Who Began the Program" means the number of students who began a program who were scheduled to complete the program within 100% of the published program length within the reporting calendar year and excludes all students who cancelled during the cancellation period.
- "Students Available for Graduation" is the number of students who began the program minus the number of students who have died, been incarcerated, or been called to active military duty.
- "Number of On-time Graduates" is the number of students who completed the program within 100% of the published program length within the reporting calendar year.
- "On-time Completion Rate" is the number of on-time graduates divided by the number of students available for graduation.
- "150% Graduates" is the number of students who completed the program within 150% of the program length (includes on-time graduates).
- "150% Completion Rate" is the number of students who completed the program in the reported calendar year within 150% of the published program length, including on-time graduates, divided by the number of students available for graduation.
- "Graduates Available for Employment" means the number of graduates minus the number of graduates unavailable for employment.
- "Graduates Unavailable for Employment" means the graduates who, after graduation, die, become incarcerated, are called to active military duty, are international students that leave the United States or do not have a visa allowing employment in the United States, or are continuing their education in an accredited or bureau-approved postsecondary institution.
- "Graduates Employed in the Field" means graduates who beginning within six months after a student
  completes the applicable educational program are gainfully employed, whose employment has been
  reported, and for whom the institution has documented verification of employment. For occupations for
  which the state requires passing an examination, the six months period begins after the announcement of
  the examination results for the first examination available after a student completes an applicable
  educational program.
- "Placement Rate Employed in the Field" is calculated by dividing the number of graduates gainfully employed in the field by the number of graduates available for employment.
- "Number of Graduates Taking Exam" is the number of graduates who took the first available exam in the reported calendar year.
- "First Available Exam Date" is the date for the first available exam after a student completed a program.
- "Passage Rate" is calculated by dividing the number of graduates who passed the exam by the number of graduates who took the reported licensing exam.
- "Number Who Passed First Available Exam" is the number of graduates who took and passed the first available licensing exam after completing the program.
- "Salary" is as reported by graduate or graduate's employer.
- "No Salary Information Reported" is the number of graduates for whom, after making reasonable attempts, the school was not able to obtain salary information.





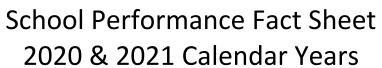
A written notice of withdrawal must be provided to Q International School as an intent to withdraw from the program in which the student has enrolled. Application fee, express mail fee and bank fees are non-refundable.

#### Tuition, Technology and Material Fee Refund

- If you cancel your enrollment prior to your scheduled orientation date, you will receive a 100% refund for the amount paid for tuition, technology, and material fee charges.
- If you cancel your enrollment on the first day of classes, you will receive a 100% refund of the amount paid for tuition, technology, and material fee charges.
- If you cancel your enrollment after the first day of classes or the seventh day after enrollment, whichever is later, and have not completed at least 60% of your program, you will be eligible for a refund based on a prorated calculation of the unused weeks of your program of study.
- If you withdraw your enrollment after completing at least 60% of your program of study, you will not be eligible for a refund.
- When determining the number of weeks completed, a partial week will be counted as a whole week, provided the student was present any time of the scheduled week.
- If Q International School cancels a program subsequent to your enrollment, all fees paid to the school will be refunded.
- Students who are dismissed from the program due to violations of Q International School's written
- disciplinary or attendance policies are eligible for a refund.
- If you have been absent for a maximum of 30 consecutive calendar days (excluding any scheduled breaks of Q International School), Q International School will automatically administratively withdraw you from the program and complete a refund calculation, processing any refunds to or on behalf of you.
- Refunds will be paid within 30 calendar days of the date of determination. The school will only pay refunds to the person or company from whom the funds originated.

- Homestay: A minimum of (14) days written notice and refunds will be provided for unused portion of your stay.
- Residence Club: Refunds will be determined according to each of the individual residence clubs.





## **Business English – 192 Hours**

#### **On-Time Completion Rates**

| Calendar Year | Number of Students<br>Who Began Program | Students Available for Graduation | Number of On-Time<br>Graduates | On-Time Completion<br>Rate |
|---------------|---|-----------------------------------|--------------------------------|----------------------------|
| 2020          | 59                                      | 59                                | 59                             | 100%                       |
| 2021          | 0                                       | 0                                 | 0                              | 0%                         |

| Student's Initial: | Date | e: |  |
|--------------------|------|----|--|
|                    |      |    |  |

Initial only after you have had sufficient time to read and understand the information.

# <u>Job Placement Rates</u> (includes data for the two calendar years prior to reporting)

| Calendar Year | Number of<br>Students Who<br>Began Program | Number of<br>Graduates | Graduates<br>Available for<br>Employment | Graduates<br>Employed in the<br>Field | Placement Rates<br>% Employed in<br>the Field |
|---------------|--|------------------------|--|---------------------------------------|---|
| 2020          | N/A  | N/A                    | N/A                                      | N/A                                   | N/A   |
| 2021          | N/A  | N/A                    | N/A                                      | N/A                                   | N/A   |

# <u>Gainful Employment Categories</u> (includes data for the two calendar years prior to reporting)

| Calendar Year | Graduate Employed in the<br>Field 20-29 hours Per<br>Week | Graduate Employed in the<br>Field at least 30 Hours Per<br>Week | Total Graduates Employed in the Field |
|---------------|---|---|---------------------------------------|
| 2020          | N/A   | N/A   | N/A                                   |
| 2021          | N/A   | N/A   | N/A                                   |





| Calendar Year | Graduate Employed in the Field in a Single Position | Graduate Employed in the<br>Field in Concurrent<br>Aggregated Positions | Total Graduates Employed in the Field |
|---------------|---|---|---------------------------------------|
| 2020          | N/A   | N/A   | N/A                                   |
| 2021          | N/A   | N/A   | N/A                                   |

Self- Employed / Freelance Positions

| Calendar Year | Graduates Employed who are Self-<br>Employed or Working Freelance | Total Graduates Employed in the Field |
|---------------|---|---------------------------------------|
| 2020          | N/A   | N/A                                   |
| 2021          | N/A   | N/A                                   |

Institutional Employment

| Calendar Year | Graduates Employed in the Field who are Employed by the Institution, an Employer Owned by the Institution, or an Employer who Shares Ownership with the Institution | Total Graduates Employed in the<br>Field |
|---------------|---|--|
| 2020          | N/A   | N/A                                      |
| 2021          | N/A   | N/A                                      |

| Student's Initial: | Dat | te: |  |
|--------------------|-----|-----|--|
|                    |     |     |  |

Initial only after you have had sufficient time to read and understand the information.

# <u>License Examination Passage Rates</u> (includes data for the two calendar years prior to reporting)

| Calendar Year | Number of<br>Graduates in<br>Calendar Year | Number<br>Graduates<br>Taking Exam | Number Who<br>Passed First<br>Available Exam | Number who<br>Failed First<br>Available Exam | Passage Rate %<br>(Total) |
|---------------|--|------------------------------------|--|--|---------------------------|
| 2020          | N/A  | N/A                                | N/A  | N/A  | N/A                       |
| 2021          | N/A  | N/A                                | N/A  | N/A  | N/A                       |

| Student's Initial: | Date: |  |
|--------------------|-------|--|
|                    |       |  |







| Calendar   | Graduates Graduates Available for Employed      |                      | Annual Salary and Wages Reported Graduates Employed in the Field |                         |                         |                         |                                      |
|--|---|----------------------|--|-------------------------|-------------------------|-------------------------|--------------------------------------|
| Year   | Employment                                      | Employed<br>in Field | \$20,001 to<br>\$25,000  | \$35,001 to<br>\$40,000 | \$40,001 to<br>\$45,000 | \$45,001 to<br>\$50,000 | No Salary<br>Information<br>Reported |
| 2020   | N/A   | N/A                  | N/A  | N/A                     | N/A                     | N/A                     | N/A                                  |
| 2021   | N/A   | N/A                  | N/A  | N/A                     | N/A                     | N/A                     | N/A                                  |
| Student'   | s Initial:                                      |                      |  | Date:                   |                         |                         | l                                    |
| Initial only after you have had sufficient time to read and understand the information.  |   |                      |  |                         |                         |                         |                                      |
|  |   |                      | Cost of Educat   | ional Program           |                         |                         |                                      |
| Total charges for the program for students completing on-time in 2020/2021: \$0. Additional charges may be incurred if the program is not completed on-time.   |   |                      |  |                         |                         |                         |                                      |
| Student's Initial: Date:   |   |                      |  |                         |                         |                         |                                      |
| Initial only after you have had sufficient time to read and understand the information.  |   |                      |  |                         |                         |                         |                                      |
|  |   |                      | Federal Stude  | ent Loan Debt           |                         |                         |                                      |
|  | International Sof<br>Education crite            |                      | -  |                         |                         |                         |                                      |
| Student'   | s Initial:                                      |                      |  | Date:                   |                         |                         |                                      |
| Initial only aft   | er you have had                                 | sufficient time      | e to read and u  | nderstand the           | information.            |                         |                                      |
| This fact sheet is filed with the Bureau for Private Postsecondary Education. Regardless of any information you may have relating to completion rates, placement rates, starting salaries, or license exam passage rates, this fact sheet contains the information as calculated pursuant to state law.            |   |                      |  |                         |                         |                         |                                      |
| Any questions a student may have regarding this fact sheet that have not been satisfactorily answered by the institution may be directed to the Bureau for Private Postsecondary Education at: P.O. Box 980818, West Sacramento, CA 95798-0818, www.bppe.ca.gov, P: 888.370.7589 or 916.431.6959, F: 916.263.1897. |   |                      |  |                         |                         |                         |                                      |
| I have read and understand this School Performance Fact Sheet. The School Performance Fact Sheet was reviewed and discussed with a school official prior to signing an enrollment agreement.   |   |                      |  |                         |                         |                         |                                      |
| Stud   | Student Name – Print:  Student Signature: Date: |                      |  |                         |                         |                         |                                      |
| S  | School Official: Date:                          |                      |  |                         |                         |                         |                                      |







#### **Definitions**

- "Number of Students Who Began the Program" means the number of students who began a program who were scheduled to complete the program within 100% of the published program length within the reporting calendar year and excludes all students who cancelled during the cancellation period.
- "Students Available for Graduation" is the number of students who began the program minus the number of students who have died, been incarcerated, or been called to active military duty.
- "Number of On-time Graduates" is the number of students who completed the program within 100% of the published program length within the reporting calendar year.
- "On-time Completion Rate" is the number of on-time graduates divided by the number of students available for graduation.
- "150% Graduates" is the number of students who completed the program within 150% of the program length (includes on-time graduates).
- "150% Completion Rate" is the number of students who completed the program in the reported calendar year within 150% of the published program length, including on-time graduates, divided by the number of students available for graduation.
- "Graduates Available for Employment" means the number of graduates minus the number of graduates unavailable for employment.
- "Graduates Unavailable for Employment" means the graduates who, after graduation, die, become incarcerated, are called to active military duty, are international students that leave the United States or do not have a visa allowing employment in the United States, or are continuing their education in an accredited or bureau-approved postsecondary institution.
- "Graduates Employed in the Field" means graduates who beginning within six months after a student
  completes the applicable educational program are gainfully employed, whose employment has been
  reported, and for whom the institution has documented verification of employment. For occupations for
  which the state requires passing an examination, the six months period begins after the announcement of
  the examination results for the first examination available after a student completes an applicable
  educational program.
- "Placement Rate Employed in the Field" is calculated by dividing the number of graduates gainfully employed in the field by the number of graduates available for employment.
- "Number of Graduates Taking Exam" is the number of graduates who took the first available exam in the reported calendar year.
- "First Available Exam Date" is the date for the first available exam after a student completed a program.
- "Passage Rate" is calculated by dividing the number of graduates who passed the exam by the number of graduates who took the reported licensing exam.
- "Number Who Passed First Available Exam" is the number of graduates who took and passed the first available licensing exam after completing the program.
- "Salary" is as reported by graduate or graduate's employer.
- "No Salary Information Reported" is the number of graduates for whom, after making reasonable attempts, the school was not able to obtain salary information.





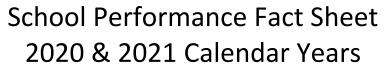
A written notice of withdrawal must be provided to Q International School as an intent to withdraw from the program in which the student has enrolled. Application fee, express mail fee and bank fees are non-refundable.

#### Tuition, Technology and Material Fee Refund

- If you cancel your enrollment prior to your scheduled orientation date, you will receive a 100% refund for the amount paid for tuition, technology, and material fee charges.
- If you cancel your enrollment on the first day of classes, you will receive a 100% refund of the amount paid for tuition, technology, and material fee charges.
- If you cancel your enrollment after the first day of classes or the seventh day after enrollment, whichever is later, and have not completed at least 60% of your program, you will be eligible for a refund based on a prorated calculation of the unused weeks of your program of study.
- If you withdraw your enrollment after completing at least 60% of your program of study, you will not be eligible for a refund.
- When determining the number of weeks completed, a partial week will be counted as a whole week, provided the student was present any time of the scheduled week.
- If Q International School cancels a program subsequent to your enrollment, all fees paid to the school will be refunded.
- Students who are dismissed from the program due to violations of Q International School's written
- disciplinary or attendance policies are eligible for a refund.
- If you have been absent for a maximum of 30 consecutive calendar days (excluding any scheduled breaks of Q International School), Q International School will automatically administratively withdraw you from the program and complete a refund calculation, processing any refunds to or on behalf of you.
- Refunds will be paid within 30 calendar days of the date of determination. The school will only pay refunds to the person or company from whom the funds originated.

- Homestay: A minimum of (14) days written notice and refunds will be provided for unused portion of your stay.
- Residence Club: Refunds will be determined according to each of the individual residence clubs.





# Fundamental English 16 - 1792 Hours

#### **On-Time Completion Rates**

| Calendar Year | Number of Students<br>Who Began Program | Students Available for Graduation | Number of On-Time<br>Graduates | On-Time Completion<br>Rate |
|---------------|---|-----------------------------------|--------------------------------|----------------------------|
| 2020          | 101                                     | 101                               | 92                             | 91%                        |
| 2021          | 7                                       | 7                                 | 7                              | 100%                       |

| Student's Initial:                                 | Date:                                  |
|--|--|
| Initial only after you have had sufficient time to | o read and understand the information. |

# <u>Job Placement Rates</u> (includes data for the two calendar years prior to reporting)

| Calendar Year | Number of<br>Students Who<br>Began Program | Number of<br>Graduates | Graduates<br>Available for<br>Employment | Graduates<br>Employed in the<br>Field | Placement Rates<br>% Employed in<br>the Field |
|---------------|--|------------------------|--|---------------------------------------|---|
| 2019          | N/A  | N/A                    | N/A                                      | N/A                                   | N/A   |
| 2020          | N/A  | N/A                    | N/A                                      | N/A                                   | N/A   |

# <u>Gainful Employment Categories</u> (includes data for the two calendar years prior to reporting)

| Graduate Employed in Calendar Year Field 20-29 hours Pe |     | Graduate Employed in the<br>Field at least 30 Hours Per<br>Week | Total Graduates Employed in the Field |  |
|---|-----|---|---------------------------------------|--|
| 2020  | N/A | N/A   | N/A                                   |  |
| 2021  | N/A | N/A   | N/A                                   |  |





| Calendar Year | Graduate Employed in the Field in a Single Position | Graduate Employed in the<br>Field in Concurrent<br>Aggregated Positions | Total Graduates Employed in the Field |  |
|---------------|---|---|---------------------------------------|--|
| 2020          | N/A   | N/A   | N/A                                   |  |
| 2021          | N/A   | N/A   | N/A                                   |  |

Self- Employed / Freelance Positions

| Calendar Year | Graduates Employed who are Self-<br>Employed or Working Freelance | Total Graduates Employed in the Field |
|---------------|---|---------------------------------------|
| 2020          | N/A   | N/A                                   |
| 2021          | N/A   | N/A                                   |

Institutional Employment

| Calendar Year | Graduates Employed in the Field who are Employed by the Institution, an Employer Owned by the Institution, or an Employer who Shares Ownership with the Institution | Total Graduates Employed in the<br>Field |
|---------------|---|--|
| 2020          | N/A   | N/A                                      |
| 2021          | N/A   | N/A                                      |

| Student's Initial: | Date: |  |
|--------------------|-------|--|
|                    |       |  |

Initial only after you have had sufficient time to read and understand the information.

# <u>License Examination Passage Rates</u> (includes data for the two calendar years prior to reporting)

| Calendar Year | Number of<br>Graduates in<br>Calendar Year | Number<br>Graduates<br>Taking Exam | Number Who<br>Passed First<br>Available Exam | Number who<br>Failed First<br>Available Exam | Passage Rate %<br>(Total) |
|---------------|--|------------------------------------|--|--|---------------------------|
| 2020          | N/A  | N/A                                | N/A  | N/A  | N/A                       |
| 2021          | N/A  | N/A                                | N/A  | N/A  | N/A                       |

| Student's Initial | l <b>:</b> | Date: |  |
|-------------------|------------|-------|--|
|                   |            |       |  |







| Calendar   | Graduates   | Graduates            | Annual Salary and Wages Reported Graduates Employed in the Field |                         |                         |                         |                                      |
|--|---|----------------------|--|-------------------------|-------------------------|-------------------------|--------------------------------------|
| Year   | Available for<br>Employment   | Employed<br>in Field | \$20,001 to<br>\$25,000  | \$35,001 to<br>\$40,000 | \$40,001 to<br>\$45,000 | \$45,001 to<br>\$50,000 | No Salary<br>Information<br>Reported |
| 2020   | N/A   | N/A                  | N/A  | N/A                     | N/A                     | N/A                     | N/A                                  |
| 2021   | N/A   | N/A                  | N/A  | N/A                     | N/A                     | N/A                     | N/A                                  |
| Student'   | s Initial:  |                      |  | Date:                   |                         |                         |                                      |
| Initial only aft   | er you have had   | sufficient time      | to read and u  | nderstand the           | information.            |                         |                                      |
| Cost of Educational Program  |   |                      |  |                         |                         |                         |                                      |
| _  | for the program program   |                      |  | time in <b>2020/2</b>   | <b>021: \$24,640.</b> / | Additional char         | ges may be                           |
| Student'   | s Initial:  |                      |  | Date:                   |                         |                         |                                      |
| Initial only after you have had sufficient time to read and understand the information.  |   |                      |  |                         |                         |                         |                                      |
|  |   |                      | Federal Stude  | nt Loan Debt            |                         |                         |                                      |
|  | International Sof<br>f Education crite  |                      | -  |                         |                         |                         |                                      |
| Student'   | s Initial:  |                      |  | Date:                   |                         |                         |                                      |
| Initial only aft   | er you have had   | sufficient time      | to read and u  | nderstand the           | information.            |                         |                                      |
| have relating t  | This fact sheet is filed with the Bureau for Private Postsecondary Education. Regardless of any information you may have relating to completion rates, placement rates, starting salaries, or license exam passage rates, this fact sheet contains the information as calculated pursuant to state law. |                      |  |                         |                         |                         |                                      |
| Any questions a student may have regarding this fact sheet that have not been satisfactorily answered by the institution may be directed to the Bureau for Private Postsecondary Education at: P.O. Box 980818, West Sacramento, CA 95798-0818, www.bppe.ca.gov, P: 888.370.7589 or 916.431.6959, F: 916.263.1897. |   |                      |  |                         |                         |                         |                                      |
| I have read and understand this School Performance Fact Sheet. The School Performance Fact Sheet was reviewed and discussed with a school official prior to signing an enrollment agreement.   |   |                      |  |                         |                         |                         |                                      |
| Student  | Name – Print:   |                      |  |                         |                         |                         |                                      |
| Stud   | ent Signature:  |                      |  | •                       | Date:                   |                         |                                      |
| S  | School Official: Date:  |                      |  |                         |                         |                         |                                      |







#### **Definitions**

- "Number of Students Who Began the Program" means the number of students who began a program who were scheduled to complete the program within 100% of the published program length within the reporting calendar year and excludes all students who cancelled during the cancellation period.
- "Students Available for Graduation" is the number of students who began the program minus the number of students who have died, been incarcerated, or been called to active military duty.
- "Number of On-time Graduates" is the number of students who completed the program within 100% of the published program length within the reporting calendar year.
- "On-time Completion Rate" is the number of on-time graduates divided by the number of students available for graduation.
- "150% Graduates" is the number of students who completed the program within 150% of the program length (includes on-time graduates).
- "150% Completion Rate" is the number of students who completed the program in the reported calendar year within 150% of the published program length, including on-time graduates, divided by the number of students available for graduation.
- "Graduates Available for Employment" means the number of graduates minus the number of graduates unavailable for employment.
- "Graduates Unavailable for Employment" means the graduates who, after graduation, die, become incarcerated, are called to active military duty, are international students that leave the United States or do not have a visa allowing employment in the United States, or are continuing their education in an accredited or bureau-approved postsecondary institution.
- "Graduates Employed in the Field" means graduates who beginning within six months after a student
  completes the applicable educational program are gainfully employed, whose employment has been
  reported, and for whom the institution has documented verification of employment. For occupations for
  which the state requires passing an examination, the six months period begins after the announcement of
  the examination results for the first examination available after a student completes an applicable
  educational program.
- "Placement Rate Employed in the Field" is calculated by dividing the number of graduates gainfully employed in the field by the number of graduates available for employment.
- "Number of Graduates Taking Exam" is the number of graduates who took the first available exam in the reported calendar year.
- "First Available Exam Date" is the date for the first available exam after a student completed a program.
- "Passage Rate" is calculated by dividing the number of graduates who passed the exam by the number of graduates who took the reported licensing exam.
- "Number Who Passed First Available Exam" is the number of graduates who took and passed the first available licensing exam after completing the program.
- "Salary" is as reported by graduate or graduate's employer.
- "No Salary Information Reported" is the number of graduates for whom, after making reasonable attempts, the school was not able to obtain salary information.





A written notice of withdrawal must be provided to Q International School as an intent to withdraw from the program in which the student has enrolled. Application fee, express mail fee and bank fees are non-refundable.

#### Tuition, Technology and Material Fee Refund

- If you cancel your enrollment prior to your scheduled orientation date, you will receive a 100% refund for the amount paid for tuition, technology, and material fee charges.
- If you cancel your enrollment on the first day of classes, you will receive a 100% refund of the amount paid for tuition, technology, and material fee charges.
- If you cancel your enrollment after the first day of classes or the seventh day after enrollment, whichever is later, and have not completed at least 60% of your program, you will be eligible for a refund based on a prorated calculation of the unused weeks of your program of study.
- If you withdraw your enrollment after completing at least 60% of your program of study, you will not be eligible for a refund.
- When determining the number of weeks completed, a partial week will be counted as a whole week, provided the student was present any time of the scheduled week.
- If Q International School cancels a program subsequent to your enrollment, all fees paid to the school will be refunded.
- Students who are dismissed from the program due to violations of Q International School's written
- disciplinary or attendance policies are eligible for a refund.
- If you have been absent for a maximum of 30 consecutive calendar days (excluding any scheduled breaks of Q International School), Q International School will automatically administratively withdraw you from the program and complete a refund calculation, processing any refunds to or on behalf of you.
- Refunds will be paid within 30 calendar days of the date of determination. The school will only pay refunds to the person or company from whom the funds originated.

- Homestay: A minimum of (14) days written notice and refunds will be provided for unused portion of your stay.
- Residence Club: Refunds will be determined according to each of the individual residence clubs.





# Fundamental English 18 - 2016 Hours

#### **On-Time Completion Rates**

| Calendar Year | Number of Students<br>Who Began Program | Students Available for Graduation | Number of On-Time<br>Graduates | On-Time Completion<br>Rate |
|---------------|---|-----------------------------------|--------------------------------|----------------------------|
| 2020          | 89                                      | 89                                | 43                             | 48%                        |
| 2021          | 56                                      | 56                                | 56                             | 100%                       |

| Student's Initial: | U | ate: |  |
|--------------------|---|------|--|
|                    |   |      |  |

Initial only after you have had sufficient time to read and understand the information.

# <u>Job Placement Rates</u> (includes data for the two calendar years prior to reporting)

| Calendar Year | Number of<br>Students Who<br>Began Program | Number of<br>Graduates | Graduates<br>Available for<br>Employment | Graduates<br>Employed in the<br>Field | Placement Rates<br>% Employed in<br>the Field |
|---------------|--|------------------------|--|---------------------------------------|---|
| 2020          | N/A  | N/A                    | N/A                                      | N/A                                   | N/A   |
| 2021          | N/A  | N/A                    | N/A                                      | N/A                                   | N/A   |

# <u>Gainful Employment Categories</u> (includes data for the two calendar years prior to reporting)

| Calendar Year | Graduate Employed in the<br>Field 20-29 hours Per<br>Week | Graduate Employed in the<br>Field at least 30 Hours Per<br>Week | Total Graduates Employed in the Field |
|---------------|---|---|---------------------------------------|
| 2020          | N/A   | N/A   | N/A                                   |
| 2021          | N/A   | N/A   | N/A                                   |





| Calendar Year | Graduate Employed in the Field in a Single Position | Graduate Employed in the<br>Field in Concurrent<br>Aggregated Positions | Total Graduates Employed in the Field |
|---------------|---|---|---------------------------------------|
| 2020          | N/A   | N/A   | N/A                                   |
| 2021          | N/A   | N/A   | N/A                                   |

Self- Employed / Freelance Positions

| Calendar Year | Graduates Employed who are Self-<br>Employed or Working Freelance | Total Graduates Employed in the Field |
|---------------|---|---------------------------------------|
| 2020          | N/A   | N/A                                   |
| 2021          | N/A   | N/A                                   |

Institutional Employment

| Calendar Year | Graduates Employed in the Field who are Employed by the Institution, an Employer Owned by the Institution, or an Employer who Shares Ownership with the Institution | Total Graduates Employed in the<br>Field |
|---------------|---|--|
| 2020          | N/A   | N/A                                      |
| 2021          | N/A   | N/A                                      |

| Student's Initial: | Date: |  |
|--------------------|-------|--|
|                    |       |  |

Initial only after you have had sufficient time to read and understand the information.

# <u>License Examination Passage Rates</u> (includes data for the two calendar years prior to reporting)

| Calendar Year | Number of<br>Graduates in<br>Calendar Year | Number<br>Graduates<br>Taking Exam | Number Who<br>Passed First<br>Available Exam | Number who<br>Failed First<br>Available Exam | Passage Rate %<br>(Total) |
|---------------|--|------------------------------------|--|--|---------------------------|
| 2020          | N/A  | N/A                                | N/A  | N/A  | N/A                       |
| 2021          | N/A  | N/A                                | N/A  | N/A  | N/A                       |

| Student's Initial | l <b>:</b> | Date: |  |
|-------------------|------------|-------|--|
|                   |            |       |  |







| Calendar   | Graduates<br>Available for  | Graduates            | Annual Salar            | ry and Wages F          | Reported Gradu          | uates Employed          | d in the Field                       |
|--|---|----------------------|-------------------------|-------------------------|-------------------------|-------------------------|--------------------------------------|
| Year   | 'ear I ' '  | Employed<br>in Field | \$20,001 to<br>\$25,000 | \$35,001 to<br>\$40,000 | \$40,001 to<br>\$45,000 | \$45,001 to<br>\$50,000 | No Salary<br>Information<br>Reported |
| 2020   | N/A   | N/A                  | N/A                     | N/A                     | N/A                     | N/A                     | N/A                                  |
| 2021   | N/A   | N/A                  | N/A                     | N/A                     | N/A                     | N/A                     | N/A                                  |
| Student'   | s Initial:  |                      |                         | Date:                   |                         |                         |                                      |
| Initial only aft   | Initial only after you have had sufficient time to read and understand the information. |                      |                         |                         |                         |                         |                                      |
| Cost of Educational Program  |   |                      |                         |                         |                         |                         |                                      |
| Total charges for the program for students completing on-time in 2020/2021: \$29,120. Additional charges may be incurred if the program is not completed on-time.  |   |                      |                         |                         |                         |                         |                                      |
| Student's Initial: Date:   |   |                      |                         |                         |                         |                         |                                      |
| Initial only aft   | er you have had   | I sufficient time    | e to read and u         | nderstand the           | information.            |                         |                                      |
|  |   |                      | Federal Stude           | nt Loan Debt            |                         |                         |                                      |
|  | International Sof<br>f Education crite  |                      | -                       |                         |                         |                         |                                      |
| Student'   | s Initial:  |                      |                         | Date:                   |                         |                         |                                      |
| Initial only aft   | er you have had   | sufficient time      | e to read and u         | nderstand the           | information.            |                         |                                      |
| This fact sheet is filed with the Bureau for Private Postsecondary Education. Regardless of any information you may have relating to completion rates, placement rates, starting salaries, or license exam passage rates, this fact sheet contains the information as calculated pursuant to state law.            |   |                      |                         |                         |                         |                         |                                      |
| Any questions a student may have regarding this fact sheet that have not been satisfactorily answered by the institution may be directed to the Bureau for Private Postsecondary Education at: P.O. Box 980818, West Sacramento, CA 95798-0818, www.bppe.ca.gov, P: 888.370.7589 or 916.431.6959, F: 916.263.1897. |   |                      |                         |                         |                         |                         |                                      |
| I have read and understand this School Performance Fact Sheet. The School Performance Fact Sheet was reviewed and discussed with a school official prior to signing an enrollment agreement.   |   |                      |                         |                         |                         |                         |                                      |
| Stud   | Student Name – Print:  Student Signature:  Date:  |                      |                         |                         |                         |                         |                                      |
| School Official: Date:   |   |                      |                         |                         |                         |                         |                                      |







#### **Definitions**

- "Number of Students Who Began the Program" means the number of students who began a program who were scheduled to complete the program within 100% of the published program length within the reporting calendar year and excludes all students who cancelled during the cancellation period.
- "Students Available for Graduation" is the number of students who began the program minus the number of students who have died, been incarcerated, or been called to active military duty.
- "Number of On-time Graduates" is the number of students who completed the program within 100% of the published program length within the reporting calendar year.
- "On-time Completion Rate" is the number of on-time graduates divided by the number of students available for graduation.
- "150% Graduates" is the number of students who completed the program within 150% of the program length (includes on-time graduates).
- "150% Completion Rate" is the number of students who completed the program in the reported calendar year within 150% of the published program length, including on-time graduates, divided by the number of students available for graduation.
- "Graduates Available for Employment" means the number of graduates minus the number of graduates unavailable for employment.
- "Graduates Unavailable for Employment" means the graduates who, after graduation, die, become incarcerated, are called to active military duty, are international students that leave the United States or do not have a visa allowing employment in the United States, or are continuing their education in an accredited or bureau-approved postsecondary institution.
- "Graduates Employed in the Field" means graduates who beginning within six months after a student
  completes the applicable educational program are gainfully employed, whose employment has been
  reported, and for whom the institution has documented verification of employment. For occupations for
  which the state requires passing an examination, the six months period begins after the announcement of
  the examination results for the first examination available after a student completes an applicable
  educational program.
- "Placement Rate Employed in the Field" is calculated by dividing the number of graduates gainfully employed in the field by the number of graduates available for employment.
- "Number of Graduates Taking Exam" is the number of graduates who took the first available exam in the reported calendar year.
- "First Available Exam Date" is the date for the first available exam after a student completed a program.
- "Passage Rate" is calculated by dividing the number of graduates who passed the exam by the number of graduates who took the reported licensing exam.
- "Number Who Passed First Available Exam" is the number of graduates who took and passed the first available licensing exam after completing the program.
- "Salary" is as reported by graduate or graduate's employer.
- "No Salary Information Reported" is the number of graduates for whom, after making reasonable attempts, the school was not able to obtain salary information.





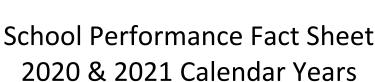
A written notice of withdrawal must be provided to Q International School as an intent to withdraw from the program in which the student has enrolled. Application fee, express mail fee and bank fees are non-refundable.

#### Tuition, Technology and Material Fee Refund

- If you cancel your enrollment prior to your scheduled orientation date, you will receive a 100% refund for the amount paid for tuition, technology, and material fee charges.
- If you cancel your enrollment on the first day of classes, you will receive a 100% refund of the amount paid for tuition, technology, and material fee charges.
- If you cancel your enrollment after the first day of classes or the seventh day after enrollment, whichever is later, and have not completed at least 60% of your program, you will be eligible for a refund based on a prorated calculation of the unused weeks of your program of study.
- If you withdraw your enrollment after completing at least 60% of your program of study, you will not be eligible for a refund.
- When determining the number of weeks completed, a partial week will be counted as a whole week, provided the student was present any time of the scheduled week.
- If Q International School cancels a program subsequent to your enrollment, all fees paid to the school will be refunded.
- Students who are dismissed from the program due to violations of Q International School's written
- disciplinary or attendance policies are eligible for a refund.
- If you have been absent for a maximum of 30 consecutive calendar days (excluding any scheduled breaks of Q International School), Q International School will automatically administratively withdraw you from the program and complete a refund calculation, processing any refunds to or on behalf of you.
- Refunds will be paid within 30 calendar days of the date of determination. The school will only pay refunds to the person or company from whom the funds originated.

- Homestay: A minimum of (14) days written notice and refunds will be provided for unused portion of your stay.
- Residence Club: Refunds will be determined according to each of the individual residence clubs.





# **TOEFL Test Prep Program – 192 Hours**

#### **On-Time Completion Rates**

| Calendar Year | Number of Students<br>Who Began Program | Students Available for Graduation | Number of On-Time<br>Graduates | On-Time Completion<br>Rate |
|---------------|---|-----------------------------------|--------------------------------|----------------------------|
| 2020          | 0                                       | 0                                 | 0                              | 0%                         |
| 2021          | 0                                       | 0                                 | 0                              | 0%                         |

| Student's Initial: | Date: |  |
|--------------------|-------|--|
|                    |       |  |

Initial only after you have had sufficient time to read and understand the information.

# <u>Job Placement Rates</u> (includes data for the two calendar years prior to reporting)

| Calendar Year | Number of<br>Students Who<br>Began Program | Number of<br>Graduates | Graduates<br>Available for<br>Employment | Graduates<br>Employed in the<br>Field | Placement Rates<br>% Employed in<br>the Field |
|---------------|--|------------------------|--|---------------------------------------|---|
| 2020          | N/A  | N/A                    | N/A                                      | N/A                                   | N/A   |
| 2021          | N/A  | N/A                    | N/A                                      | N/A                                   | N/A   |

# <u>Gainful Employment Categories</u> (includes data for the two calendar years prior to reporting)

| Calendar Year | Graduate Employed in the<br>Field 20-29 hours Per<br>Week | Graduate Employed in the<br>Field at least 30 Hours Per<br>Week | Total Graduates Employed in the Field |
|---------------|---|---|---------------------------------------|
| 2020          | N/A   | N/A   | N/A                                   |
| 2021          | N/A   | N/A   | N/A                                   |





| Calendar Year | Graduate Employed in the Field in a Single Position | Graduate Employed in the<br>Field in Concurrent<br>Aggregated Positions | Total Graduates Employed in the Field |
|---------------|---|---|---------------------------------------|
| 2020          | N/A   | N/A   | N/A                                   |
| 2021          | N/A   | N/A   | N/A                                   |

Self- Employed / Freelance Positions

| Calendar Year | Graduates Employed who are Self-<br>Employed or Working Freelance | Total Graduates Employed in the Field |
|---------------|---|---------------------------------------|
| 2020          | 2020 N/A  |                                       |
| 2021          | N/A   | N/A                                   |

**Institutional Employment** 

| Calendar Year | Graduates Employed in the Field who are Employed by the Institution, an Employer Owned by the Institution, or an Employer who Shares Ownership with the Institution | Total Graduates Employed in the<br>Field |
|---------------|---|--|
| 2020          | N/A   | N/A                                      |
| 2021          | N/A   | N/A                                      |

| Student's Initial: |  | Date: |  |
|--------------------|--|-------|--|
|                    |  | _     |  |

Initial only after you have had sufficient time to read and understand the information.

# <u>License Examination Passage Rates</u> (includes data for the two calendar years prior to reporting)

| Calendar Year | Number of<br>Graduates in<br>Calendar Year | Number<br>Graduates<br>Taking Exam | Number Who<br>Passed First<br>Available Exam | Number who<br>Failed First<br>Available Exam | Passage Rate %<br>(Total) |
|---------------|--|------------------------------------|--|--|---------------------------|
| 2020          | N/A  | N/A                                | N/A  | N/A  | N/A                       |
| 2021          | N/A  | N/A                                | N/A  | N/A  | N/A                       |

| Student's Initial: | Date: |  |
|--------------------|-------|--|
|                    |       |  |







| Calendar Graduates Available for   |   | Graduates            | Annual Salary and Wages Reported Graduates Employed in the Field |                         |                         |                         |                                      |
|--|---|----------------------|--|-------------------------|-------------------------|-------------------------|--------------------------------------|
| Year   | Employment  | Employed<br>in Field | \$20,001 to<br>\$25,000  | \$35,001 to<br>\$40,000 | \$40,001 to<br>\$45,000 | \$45,001 to<br>\$50,000 | No Salary<br>Information<br>Reported |
| 2020   | N/A   | N/A                  | N/A  | N/A                     | N/A                     | N/A                     | N/A                                  |
| 2021   | N/A   | N/A                  | N/A  | N/A                     | N/A                     | N/A                     | N/A                                  |
| Student'   | s Initial:  |                      |  | Date:                   |                         |                         |                                      |
| Initial only aft   | er you have had   | sufficient time      | to read and u  | nderstand the           | information.            |                         |                                      |
| Cost of Educational Program  |   |                      |  |                         |                         |                         |                                      |
| Total charges for the program for students completing on-time in <b>2020/2021</b> : <b>\$0.</b> Additional charges may be incurred if the program is not completed on-time.  |   |                      |  |                         |                         |                         |                                      |
| Student's Initial: Date:   |   |                      |  |                         |                         |                         |                                      |
| Initial only after you have had sufficient time to read and understand the information.  |   |                      |  |                         |                         |                         |                                      |
|  |   |                      | Federal Stude  | nt Loan Debt            |                         |                         |                                      |
|  | International Sof<br>f Education crite  |                      | _  |                         |                         |                         |                                      |
| Student'   | s Initial:  |                      |  | Date:                   |                         |                         |                                      |
| Initial only aft   | er you have had   | sufficient time      | to read and u  | nderstand the           | information.            |                         |                                      |
| have relating t  | This fact sheet is filed with the Bureau for Private Postsecondary Education. Regardless of any information you may have relating to completion rates, placement rates, starting salaries, or license exam passage rates, this fact sheet contains the information as calculated pursuant to state law. |                      |  |                         |                         |                         |                                      |
| Any questions a student may have regarding this fact sheet that have not been satisfactorily answered by the institution may be directed to the Bureau for Private Postsecondary Education at: P.O. Box 980818, West Sacramento, CA 95798-0818, www.bppe.ca.gov, P: 888.370.7589 or 916.431.6959, F: 916.263.1897. |   |                      |  |                         |                         |                         |                                      |
|  | nd understand t<br>with a school o  |                      |  |                         |                         | nce Fact Sheet          | was reviewed                         |
| Stud   |   |                      |  |                         | Date:                   |                         |                                      |
| School Official: Date:   |   |                      |  |                         |                         |                         |                                      |







#### **Definitions**

- "Number of Students Who Began the Program" means the number of students who began a program who were scheduled to complete the program within 100% of the published program length within the reporting calendar year and excludes all students who cancelled during the cancellation period.
- "Students Available for Graduation" is the number of students who began the program minus the number of students who have died, been incarcerated, or been called to active military duty.
- "Number of On-time Graduates" is the number of students who completed the program within 100% of the published program length within the reporting calendar year.
- "On-time Completion Rate" is the number of on-time graduates divided by the number of students available for graduation.
- "150% Graduates" is the number of students who completed the program within 150% of the program length (includes on-time graduates).
- "150% Completion Rate" is the number of students who completed the program in the reported calendar year within 150% of the published program length, including on-time graduates, divided by the number of students available for graduation.
- "Graduates Available for Employment" means the number of graduates minus the number of graduates unavailable for employment.
- "Graduates Unavailable for Employment" means the graduates who, after graduation, die, become incarcerated, are called to active military duty, are international students that leave the United States or do not have a visa allowing employment in the United States, or are continuing their education in an accredited or bureau-approved postsecondary institution.
- "Graduates Employed in the Field" means graduates who beginning within six months after a student
  completes the applicable educational program are gainfully employed, whose employment has been
  reported, and for whom the institution has documented verification of employment. For occupations for
  which the state requires passing an examination, the six months period begins after the announcement of
  the examination results for the first examination available after a student completes an applicable
  educational program.
- "Placement Rate Employed in the Field" is calculated by dividing the number of graduates gainfully employed in the field by the number of graduates available for employment.
- "Number of Graduates Taking Exam" is the number of graduates who took the first available exam in the reported calendar year.
- "First Available Exam Date" is the date for the first available exam after a student completed a program.
- "Passage Rate" is calculated by dividing the number of graduates who passed the exam by the number of graduates who took the reported licensing exam.
- "Number Who Passed First Available Exam" is the number of graduates who took and passed the first available licensing exam after completing the program.
- "Salary" is as reported by graduate or graduate's employer.
- "No Salary Information Reported" is the number of graduates for whom, after making reasonable attempts, the school was not able to obtain salary information.





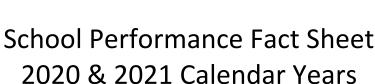
A written notice of withdrawal must be provided to Q International School as an intent to withdraw from the program in which the student has enrolled. Application fee, express mail fee and bank fees are non-refundable.

#### Tuition, Technology and Material Fee Refund

- If you cancel your enrollment prior to your scheduled orientation date, you will receive a 100% refund for the amount paid for tuition, technology, and material fee charges.
- If you cancel your enrollment on the first day of classes, you will receive a 100% refund of the amount paid for tuition, technology, and material fee charges.
- If you cancel your enrollment after the first day of classes or the seventh day after enrollment, whichever is later, and have not completed at least 60% of your program, you will be eligible for a refund based on a prorated calculation of the unused weeks of your program of study.
- If you withdraw your enrollment after completing at least 60% of your program of study, you will not be eligible for a refund.
- When determining the number of weeks completed, a partial week will be counted as a whole week, provided the student was present any time of the scheduled week.
- If Q International School cancels a program subsequent to your enrollment, all fees paid to the school will be refunded.
- Students who are dismissed from the program due to violations of Q International School's written
- disciplinary or attendance policies are eligible for a refund.
- If you have been absent for a maximum of 30 consecutive calendar days (excluding any scheduled breaks of Q International School), Q International School will automatically administratively withdraw you from the program and complete a refund calculation, processing any refunds to or on behalf of you.
- Refunds will be paid within 30 calendar days of the date of determination. The school will only pay refunds to the person or company from whom the funds originated.

- Homestay: A minimum of (14) days written notice and refunds will be provided for unused portion of your stay.
- Residence Club: Refunds will be determined according to each of the individual residence clubs.





# IELTS Test Prep Program - 192 Hours

#### **On-Time Completion Rates**

| Calendar Year | Number of Students<br>Who Began Program | Students Available for Graduation | Number of On-Time<br>Graduates | On-Time Completion<br>Rate |
|---------------|---|-----------------------------------|--------------------------------|----------------------------|
| 2020          | 0                                       | 0                                 | 0                              | 0%                         |
| 2021          | 0                                       | 0                                 | 0                              | 0%                         |

| Student's Initial:                                 | Date:                                  |
|--|--|
| Initial only after you have had sufficient time to | o read and understand the information. |

# <u>Job Placement Rates</u> (includes data for the two calendar years prior to reporting)

| Calendar Year | Number of<br>Students Who<br>Began Program | Number of<br>Graduates | Graduates<br>Available for<br>Employment | Graduates<br>Employed in the<br>Field | Placement Rates<br>% Employed in<br>the Field |
|---------------|--|------------------------|--|---------------------------------------|---|
| 2020          | N/A  | N/A                    | N/A                                      | N/A                                   | N/A   |
| 2021          | N/A  | N/A                    | N/A                                      | N/A                                   | N/A   |

# <u>Gainful Employment Categories</u> (includes data for the two calendar years prior to reporting)

| Calendar Year | Graduate Employed in the<br>Field 20-29 hours Per<br>Week | Graduate Employed in the<br>Field at least 30 Hours Per<br>Week | Total Graduates Employed in the Field |
|---------------|---|---|---------------------------------------|
| 2020          | N/A   | N/A   | N/A                                   |
| 2021          | N/A   | N/A   | N/A                                   |





| Calendar Year | Graduate Employed in the Field in a Single Position | Graduate Employed in the<br>Field in Concurrent<br>Aggregated Positions | Total Graduates Employed in the Field |
|---------------|---|---|---------------------------------------|
| 2020          | N/A   | N/A   | N/A                                   |
| 2021          | N/A   | N/A   | N/A                                   |

Self- Employed / Freelance Positions

| Calendar Year | Graduates Employed who are Self-<br>Employed or Working Freelance | Total Graduates Employed in the Field |
|---------------|---|---------------------------------------|
| 2020          | N/A   | N/A                                   |
| 2021          | N/A   | N/A                                   |

**Institutional Employment** 

| Calendar Year | Graduates Employed in the Field who are Employed by the Institution, an Employer Owned by the Institution, or an Employer who Shares Ownership with the Institution | Total Graduates Employed in the<br>Field |
|---------------|---|--|
| 2020          | N/A   | N/A                                      |
| 2021          | N/A   | N/A                                      |

| Student's Initial: |  | Date: |  |
|--------------------|--|-------|--|
|                    |  | _     |  |

Initial only after you have had sufficient time to read and understand the information.

# <u>License Examination Passage Rates</u> (includes data for the two calendar years prior to reporting)

| Calendar Year | Number of<br>Graduates in<br>Calendar Year | Number<br>Graduates<br>Taking Exam | Number Who<br>Passed First<br>Available Exam | Number who<br>Failed First<br>Available Exam | Passage Rate %<br>(Total) |
|---------------|--|------------------------------------|--|--|---------------------------|
| 2020          | N/A  | N/A                                | N/A  | N/A  | N/A                       |
| 2021          | N/A  | N/A                                | N/A  | N/A  | N/A                       |

| Student's Initial: | Date: |  |
|--------------------|-------|--|
|                    |       |  |







| Calendar   | Graduates                            | Reported Gradu       | uates Employed          | d in the Field          |                         |                         |                                      |
|--|--------------------------------------|----------------------|-------------------------|-------------------------|-------------------------|-------------------------|--------------------------------------|
| Year   | Available for<br>Employment          | Employed<br>in Field | \$20,001 to<br>\$25,000 | \$35,001 to<br>\$40,000 | \$40,001 to<br>\$45,000 | \$45,001 to<br>\$50,000 | No Salary<br>Information<br>Reported |
| 2020   | N/A                                  | N/A                  | N/A                     | N/A                     | N/A                     | N/A                     | N/A                                  |
| 2021   | N/A                                  | N/A                  | N/A                     | N/A                     | N/A                     | N/A                     | N/A                                  |
| Student'   | s Initial:                           |                      |                         | Date:                   |                         |                         | l                                    |
| Initial only aft   | er you have had                      | sufficient time      | <br>e to read and u     | nderstand the           | information.            |                         |                                      |
| Cost of Educational Program  |                                      |                      |                         |                         |                         |                         |                                      |
| Total charges for the program for students completing on-time in 2020/2021: \$0. Additional charges may be incurred if the program is not completed on-time.   |                                      |                      |                         |                         |                         |                         |                                      |
| Student's Initial: Date:   |                                      |                      |                         |                         |                         |                         |                                      |
| Initial only after you have had sufficient time to read and understand the information.  |                                      |                      |                         |                         |                         |                         |                                      |
|  |                                      |                      | Federal Stude           | ent Loan Debt           |                         |                         |                                      |
|  | International Sof<br>Education crite |                      | -                       |                         |                         |                         |                                      |
| Student'   | s Initial:                           |                      |                         | Date:                   |                         |                         |                                      |
| Initial only aft   | er you have had                      | sufficient time      | e to read and u         | nderstand the           | information.            |                         |                                      |
| This fact sheet is filed with the Bureau for Private Postsecondary Education. Regardless of any information you may have relating to completion rates, placement rates, starting salaries, or license exam passage rates, this fact sheet contains the information as calculated pursuant to state law.            |                                      |                      |                         |                         |                         |                         |                                      |
| Any questions a student may have regarding this fact sheet that have not been satisfactorily answered by the institution may be directed to the Bureau for Private Postsecondary Education at: P.O. Box 980818, West Sacramento, CA 95798-0818, www.bppe.ca.gov, P: 888.370.7589 or 916.431.6959, F: 916.263.1897. |                                      |                      |                         |                         |                         |                         |                                      |
| I have read and understand this School Performance Fact Sheet. The School Performance Fact Sheet was reviewed and discussed with a school official prior to signing an enrollment agreement.   |                                      |                      |                         |                         |                         |                         |                                      |
| Stud   | Name – Print:<br>ent Signature:      |                      |                         |                         | Date:                   |                         |                                      |
| S  | School Official:                     |                      |                         | -                       | Date:                   |                         |                                      |







#### **Definitions**

- "Number of Students Who Began the Program" means the number of students who began a program who were scheduled to complete the program within 100% of the published program length within the reporting calendar year and excludes all students who cancelled during the cancellation period.
- "Students Available for Graduation" is the number of students who began the program minus the number of students who have died, been incarcerated, or been called to active military duty.
- "Number of On-time Graduates" is the number of students who completed the program within 100% of the published program length within the reporting calendar year.
- "On-time Completion Rate" is the number of on-time graduates divided by the number of students available for graduation.
- "150% Graduates" is the number of students who completed the program within 150% of the program length (includes on-time graduates).
- "150% Completion Rate" is the number of students who completed the program in the reported calendar year within 150% of the published program length, including on-time graduates, divided by the number of students available for graduation.
- "Graduates Available for Employment" means the number of graduates minus the number of graduates unavailable for employment.
- "Graduates Unavailable for Employment" means the graduates who, after graduation, die, become incarcerated, are called to active military duty, are international students that leave the United States or do not have a visa allowing employment in the United States, or are continuing their education in an accredited or bureau-approved postsecondary institution.
- "Graduates Employed in the Field" means graduates who beginning within six months after a student
  completes the applicable educational program are gainfully employed, whose employment has been
  reported, and for whom the institution has documented verification of employment. For occupations for
  which the state requires passing an examination, the six months period begins after the announcement of
  the examination results for the first examination available after a student completes an applicable
  educational program.
- "Placement Rate Employed in the Field" is calculated by dividing the number of graduates gainfully employed in the field by the number of graduates available for employment.
- "Number of Graduates Taking Exam" is the number of graduates who took the first available exam in the reported calendar year.
- "First Available Exam Date" is the date for the first available exam after a student completed a program.
- "Passage Rate" is calculated by dividing the number of graduates who passed the exam by the number of graduates who took the reported licensing exam.
- "Number Who Passed First Available Exam" is the number of graduates who took and passed the first available licensing exam after completing the program.
- "Salary" is as reported by graduate or graduate's employer.
- "No Salary Information Reported" is the number of graduates for whom, after making reasonable attempts, the school was not able to obtain salary information.





A written notice of withdrawal must be provided to Q International School as an intent to withdraw from the program in which the student has enrolled. Application fee, express mail fee and bank fees are non-refundable.

#### Tuition, Technology and Material Fee Refund

- If you cancel your enrollment prior to your scheduled orientation date, you will receive a 100% refund for the amount paid for tuition, technology, and material fee charges.
- If you cancel your enrollment on the first day of classes, you will receive a 100% refund of the amount paid for tuition, technology, and material fee charges.
- If you cancel your enrollment after the first day of classes or the seventh day after enrollment, whichever is later, and have not completed at least 60% of your program, you will be eligible for a refund based on a prorated calculation of the unused weeks of your program of study.
- If you withdraw your enrollment after completing at least 60% of your program of study, you will not be eligible for a refund.
- When determining the number of weeks completed, a partial week will be counted as a whole week, provided the student was present any time of the scheduled week.
- If Q International School cancels a program subsequent to your enrollment, all fees paid to the school will be refunded.
- Students who are dismissed from the program due to violations of Q International School's written
- disciplinary or attendance policies are eligible for a refund.
- If you have been absent for a maximum of 30 consecutive calendar days (excluding any scheduled breaks of Q International School), Q International School will automatically administratively withdraw you from the program and complete a refund calculation, processing any refunds to or on behalf of you.
- Refunds will be paid within 30 calendar days of the date of determination. The school will only pay refunds to the person or company from whom the funds originated.

- Homestay: A minimum of (14) days written notice and refunds will be provided for unused portion of your stay.
- Residence Club: Refunds will be determined according to each of the individual residence clubs.





## **GRE Test Prep Program – 192 Hours**

#### **On-Time Completion Rates**

| Calendar Year | Number of Students<br>Who Began Program | Students Available for Graduation | Number of On-Time<br>Graduates | On-Time Completion<br>Rate |
|---------------|---|-----------------------------------|--------------------------------|----------------------------|
| 2020          | 0                                       | 0                                 | 0                              | 0%                         |
| 2021          | 0                                       | 0                                 | 0                              | 0%                         |

| Student's Initial: | Ľ | oate: |  |
|--------------------|---|-------|--|
|                    |   |       |  |

Initial only after you have had sufficient time to read and understand the information.

# <u>Job Placement Rates</u> (includes data for the two calendar years prior to reporting)

| Calendar Year | Number of<br>Students Who<br>Began Program | Number of<br>Graduates | Graduates<br>Available for<br>Employment | Graduates<br>Employed in the<br>Field | Placement Rates<br>% Employed in<br>the Field |
|---------------|--|------------------------|--|---------------------------------------|---|
| 2020          | N/A  | N/A                    | N/A                                      | N/A                                   | N/A   |
| 2021          | N/A  | N/A                    | N/A                                      | N/A                                   | N/A   |

# <u>Gainful Employment Categories</u> (includes data for the two calendar years prior to reporting)

| Calendar Year | Graduate Employed in the<br>Field 20-29 hours Per<br>Week | Graduate Employed in the<br>Field at least 30 Hours Per<br>Week | Total Graduates Employed in the Field |
|---------------|---|---|---------------------------------------|
| 2020          | N/A   | N/A   | N/A                                   |
| 2021          | N/A   | N/A   | N/A                                   |







| Calendar Year | Graduate Employed in the Field in a Single Position | Graduate Employed in the<br>Field in Concurrent<br>Aggregated Positions | Total Graduates Employed in the Field |
|---------------|---|---|---------------------------------------|
| 2020          | N/A   | N/A   | N/A                                   |
| 2021          | N/A   | N/A   | N/A                                   |

#### Self- Employed / Freelance Positions

| Calendar Year | Graduates Employed who are Self-<br>Employed or Working Freelance | Total Graduates Employed in the Field |
|---------------|---|---------------------------------------|
| 2020          | N/A   | N/A                                   |
| 2021          | N/A   | N/A                                   |

#### **Institutional Employment**

| Calendar Year | Graduates Employed in the Field who are Employed by the Institution, an Employer Owned by the Institution, or an Employer who Shares Ownership with the Institution | Total Graduates Employed in the<br>Field |
|---------------|---|--|
| 2020          | N/A   | N/A                                      |
| 2021          | N/A   | N/A                                      |

| Stude | ent's In | itial: |      |  |  |   | Dat | e: |   |  |  |
|-------|----------|--------|------|--|--|---|-----|----|---|--|--|
|       | _        |        | <br> |  |  | _ |     |    | _ |  |  |

Initial only after you have had sufficient time to read and understand the information.

# <u>License Examination Passage Rates</u> (includes data for the two calendar years prior to reporting)

| Calendar Year | Number of<br>Graduates in<br>Calendar Year | Number<br>Graduates<br>Taking Exam | Number Who<br>Passed First<br>Available Exam | Number who<br>Failed First<br>Available Exam | Passage Rate %<br>(Total) |
|---------------|--|------------------------------------|--|--|---------------------------|
| 2020          | N/A  | N/A                                | N/A  | N/A  | N/A                       |
| 2021          | N/A  | N/A                                | N/A  | N/A  | N/A                       |

| Student's Initial: |    |  |  | Date: |       |  |  |  |  |  |  |  |  |  |  |  |
|--------------------|----|--|--|-------|-------|--|--|--|--|--|--|--|--|--|--|--|
|                    | c. |  |  | _     | · · · |  |  |  |  |  |  |  |  |  |  |  |







|  | -                                   |                       |                         | ,  |                         | _                       |                                      |  |  |  |  |  |
|--|-------------------------------------|-----------------------|-------------------------|--|-------------------------|-------------------------|--------------------------------------|--|--|--|--|--|
| Calendar   | Graduates<br>Available for          | Graduates<br>Employed | Annual Salar            | Annual Salary and Wages Reported Graduates Employed in the Field |                         |                         |                                      |  |  |  |  |  |
| Year   | Employment                          | in Field              | \$20,001 to<br>\$25,000 | \$35,001 to<br>\$40,000  | \$40,001 to<br>\$45,000 | \$45,001 to<br>\$50,000 | No Salary<br>Information<br>Reported |  |  |  |  |  |
| 2020   | N/A                                 | N/A                   | N/A                     | N/A  | N/A                     | N/A                     | N/A                                  |  |  |  |  |  |
| 2021   | N/A                                 | N/A                   | N/A                     | N/A  | N/A                     | N/A                     | N/A                                  |  |  |  |  |  |
| Student'   | s Initial:                          |                       |                         | Date:  |                         |                         |                                      |  |  |  |  |  |
| Initial only aft   | er you have had                     | sufficient time       | e to read and u         | nderstand the  | information.            |                         |                                      |  |  |  |  |  |
|  | Cost of Educational Program         |                       |                         |  |                         |                         |                                      |  |  |  |  |  |
| Total charges for the program for students completing on-time in 2020/2021: \$0. Additional charges may be incurred if the program is not completed on-time.   |                                     |                       |                         |  |                         |                         |                                      |  |  |  |  |  |
| Student's Initial: Date:   |                                     |                       |                         |  |                         |                         |                                      |  |  |  |  |  |
| Initial only aft   | er you have had                     | sufficient time       | e to read and u         | nderstand the  | information.            |                         |                                      |  |  |  |  |  |
|  |                                     |                       | Federal Stude           | nt Loan Debt   |                         |                         |                                      |  |  |  |  |  |
|  | International Sof<br>Education crit |                       | -                       |  |                         |                         |                                      |  |  |  |  |  |
| Student'   | s Initial:                          |                       |                         | Date:  |                         |                         |                                      |  |  |  |  |  |
| Initial only aft   | er you have had                     | sufficient time       | <br>e to read and u     | nderstand the  | information.            |                         |                                      |  |  |  |  |  |
| This fact sheet is filed with the Bureau for Private Postsecondary Education. Regardless of any information you may have relating to completion rates, placement rates, starting salaries, or license exam passage rates, this fact sheet contains the information as calculated pursuant to state law.            |                                     |                       |                         |  |                         |                         |                                      |  |  |  |  |  |
| Any questions a student may have regarding this fact sheet that have not been satisfactorily answered by the institution may be directed to the Bureau for Private Postsecondary Education at: P.O. Box 980818, West Sacramento, CA 95798-0818, www.bppe.ca.gov, P: 888.370.7589 or 916.431.6959, F: 916.263.1897. |                                     |                       |                         |  |                         |                         |                                      |  |  |  |  |  |
|  | nd understand t<br>with a school o  |                       |                         |  |                         | nce Fact Sheet          | was reviewed                         |  |  |  |  |  |



Student Name – Print:
Student Signature:

| Ç           | Q International SCHOOL |       |  |
|-------------|------------------------|-------|--|
| Definitions | School Official:       | Date: |  |

- "Number of Students Who Began the Program" means the number of students who began a program who were scheduled to complete the program within 100% of the published program length within the reporting calendar year and excludes all students who cancelled during the cancellation period.
- "Students Available for Graduation" is the number of students who began the program minus the number of students who have died, been incarcerated, or been called to active military duty.
- "Number of On-time Graduates" is the number of students who completed the program within 100% of the published program length within the reporting calendar year.
- "On-time Completion Rate" is the number of on-time graduates divided by the number of students available for graduation.
- "150% Graduates" is the number of students who completed the program within 150% of the program length (includes on-time graduates).
- "150% Completion Rate" is the number of students who completed the program in the reported calendar year within 150% of the published program length, including on-time graduates, divided by the number of students available for graduation.
- "Graduates Available for Employment" means the number of graduates minus the number of graduates unavailable for employment.
- "Graduates Unavailable for Employment" means the graduates who, after graduation, die, become incarcerated, are called to active military duty, are international students that leave the United States or do not have a visa allowing employment in the United States, or are continuing their education in an accredited or bureau-approved postsecondary institution.
- "Graduates Employed in the Field" means graduates who beginning within six months after a student
  completes the applicable educational program are gainfully employed, whose employment has been
  reported, and for whom the institution has documented verification of employment. For occupations for
  which the state requires passing an examination, the six months period begins after the announcement of
  the examination results for the first examination available after a student completes an applicable
  educational program.
- "Placement Rate Employed in the Field" is calculated by dividing the number of graduates gainfully employed in the field by the number of graduates available for employment.
- "Number of Graduates Taking Exam" is the number of graduates who took the first available exam in the reported calendar year.
- "First Available Exam Date" is the date for the first available exam after a student completed a program.
- "Passage Rate" is calculated by dividing the number of graduates who passed the exam by the number of graduates who took the reported licensing exam.
- "Number Who Passed First Available Exam" is the number of graduates who took and passed the first available licensing exam after completing the program.
- "Salary" is as reported by graduate or graduate's employer.
- "No Salary Information Reported" is the number of graduates for whom, after making reasonable attempts, the school was not able to obtain salary information.







A written notice of withdrawal must be provided to Q International School as an intent to withdraw from the program in which the student has enrolled. Application fee, express mail fee and bank fees are non-refundable.

#### Tuition, Technology and Material Fee Refund

- If you cancel your enrollment prior to your scheduled orientation date, you will receive a 100% refund for the amount paid for tuition, technology, and material fee charges.
- If you cancel your enrollment on the first day of classes, you will receive a 100% refund of the amount paid for tuition, technology, and material fee charges.
- If you cancel your enrollment after the first day of classes or the seventh day after enrollment, whichever is later, and have not completed at least 60% of your program, you will be eligible for a refund based on a prorated calculation of the unused weeks of your program of study.
- If you withdraw your enrollment after completing at least 60% of your program of study, you will not be eligible for a refund.
- When determining the number of weeks completed, a partial week will be counted as a whole week, provided the student was present any time of the scheduled week.
- If Q International School cancels a program subsequent to your enrollment, all fees paid to the school will be refunded.
- Students who are dismissed from the program due to violations of Q International School's written
- disciplinary or attendance policies are eligible for a refund.
- If you have been absent for a maximum of 30 consecutive calendar days (excluding any scheduled breaks of Q International School), Q International School will automatically administratively withdraw you from the program and complete a refund calculation, processing any refunds to or on behalf of you.
- Refunds will be paid within 30 calendar days of the date of determination. The school will only pay refunds to the person or company from whom the funds originated.

- Homestay: A minimum of (14) days written notice and refunds will be provided for unused portion of your stay.
- Residence Club: Refunds will be determined according to each of the individual residence clubs.





## **GMAT Test Prep Program – 192 Hours**

#### **On-Time Completion Rates**

| Calendar Year | Number of Students<br>Who Began Program | Students Available for Graduation | Number of On-Time<br>Graduates | On-Time Completion<br>Rate |
|---------------|---|-----------------------------------|--------------------------------|----------------------------|
| 2020          | 0                                       | 0                                 | 0                              | 0%                         |
| 2021          | 0                                       | 0                                 | 0                              | 0%                         |

| Student's II       | nitial:                         | Date:                   |                |
|--------------------|---------------------------------|-------------------------|----------------|
| Initial only after | you have had sufficient time to | read and understand the | e information. |

# <u>Job Placement Rates</u> (includes data for the two calendar years prior to reporting)

| Calendar Year | Number of<br>Students Who<br>Began Program | Number of<br>Graduates | Graduates<br>Available for<br>Employment | Graduates<br>Employed in the<br>Field | Placement Rates<br>% Employed in<br>the Field |
|---------------|--|------------------------|--|---------------------------------------|---|
| 2020          | N/A  | N/A                    | N/A                                      | N/A                                   | N/A   |
| 2021          | N/A  | N/A                    | N/A                                      | N/A                                   | N/A   |

# <u>Gainful Employment Categories</u> (includes data for the two calendar years prior to reporting)

| Calendar Year | Graduate Employed in the<br>Field 20-29 hours Per<br>Week | Graduate Employed in the<br>Field at least 30 Hours Per<br>Week | Total Graduates Employed in the Field |
|---------------|---|---|---------------------------------------|
| 2020          | N/A   | N/A   | N/A                                   |
| 2021          | N/A   | N/A   | N/A                                   |





| Calendar Year | Graduate Employed in the Field in a Single Position | Graduate Employed in the<br>Field in Concurrent<br>Aggregated Positions | Total Graduates Employed in the Field |
|---------------|---|---|---------------------------------------|
| 2020          | N/A   | N/A   | N/A                                   |
| 2021          | N/A   | N/A   | N/A                                   |

Self- Employed / Freelance Positions

| Calendar Year | Graduates Employed who are Self-<br>Employed or Working Freelance | Total Graduates Employed in the Field |  |  |
|---------------|---|---------------------------------------|--|--|
| 2020          | N/A   | N/A                                   |  |  |
| 2021          | N/A   | N/A                                   |  |  |

**Institutional Employment** 

| Calendar Year | Graduates Employed in the Field who are Employed by the Institution, an Employer Owned by the Institution, or an Employer who Shares Ownership with the Institution | Total Graduates Employed in the Field |  |
|---------------|---|---------------------------------------|--|
| 2020          | N/A   | N/A                                   |  |
| 2021          | N/A   | N/A                                   |  |

| Student's Initial: |  | Date: |  |
|--------------------|--|-------|--|
|                    |  | -     |  |

Initial only after you have had sufficient time to read and understand the information.

# <u>License Examination Passage Rates</u> (includes data for the two calendar years prior to reporting)

| Calendar Year | Number of<br>Graduates in<br>Calendar Year | Number<br>Graduates<br>Taking Exam | Number Who<br>Passed First<br>Available Exam | Number who<br>Failed First<br>Available Exam | Passage Rate %<br>(Total) |
|---------------|--|------------------------------------|--|--|---------------------------|
| 2020          | N/A  | N/A                                | N/A  | N/A  | N/A                       |
| 2021          | N/A  | N/A                                | N/A  | N/A  | N/A                       |

| Student's Initial: |  | Date: |  |  |
|--------------------|--|-------|--|--|
|                    |  |       |  |  |







| Calendar<br>Year   | Graduates<br>Available for<br>Employment | Graduates<br>Employed<br>in Field | Annual Salary and Wages Reported Graduates Employed in the Field |                         |                         |                         |                                      |  |
|--|--|-----------------------------------|--|-------------------------|-------------------------|-------------------------|--------------------------------------|--|
|  |  |                                   | \$20,001 to<br>\$25,000  | \$35,001 to<br>\$40,000 | \$40,001 to<br>\$45,000 | \$45,001 to<br>\$50,000 | No Salary<br>Information<br>Reported |  |
| 2020   | N/A                                      | N/A                               | N/A  | N/A                     | N/A                     | N/A                     | N/A                                  |  |
| 2021   | N/A                                      | N/A                               | N/A  | N/A                     | N/A                     | N/A                     | N/A                                  |  |
| Student'   | s Initial:                               |                                   |  | Date:                   |                         |                         |                                      |  |
| Initial only aft   | er you have had                          | sufficient time                   | <br>e to read and u  | nderstand the           | information.            |                         |                                      |  |
|  |  |                                   | Cost of Educat   | ional Program           |                         |                         |                                      |  |
| Total charges for the program for students completing on-time in 2020/2021: \$0. Additional charges may be incurred if the program is not completed on-time.   |  |                                   |  |                         |                         |                         |                                      |  |
| Student'   |  |                                   | <u></u>  | Date:                   |                         |                         |                                      |  |
| Initial only aft   | er you have had                          | l sufficient time                 | e to read and u  | nderstand the           | information.            |                         |                                      |  |
| Federal Student Loan Debt  |  |                                   |  |                         |                         |                         |                                      |  |
| Students at Q International School are not eligible for federal student loans. This institution does not meet the U.S. Department of Education criteria that would allow its students to participate in federal student aid programs.  |  |                                   |  |                         |                         |                         |                                      |  |
| Student's Initial: Date:   |  |                                   |  |                         |                         |                         |                                      |  |
| Initial only after you have had sufficient time to read and understand the information.  |  |                                   |  |                         |                         |                         |                                      |  |
| This fact sheet is filed with the Bureau for Private Postsecondary Education. Regardless of any information you may have relating to completion rates, placement rates, starting salaries, or license exam passage rates, this fact sheet contains the information as calculated pursuant to state law.            |  |                                   |  |                         |                         |                         |                                      |  |
| Any questions a student may have regarding this fact sheet that have not been satisfactorily answered by the institution may be directed to the Bureau for Private Postsecondary Education at: P.O. Box 980818, West Sacramento, CA 95798-0818, www.bppe.ca.gov, P: 888.370.7589 or 916.431.6959, F: 916.263.1897. |  |                                   |  |                         |                         |                         |                                      |  |
| I have read and understand this School Performance Fact Sheet. The School Performance Fact Sheet was reviewed and discussed with a school official prior to signing an enrollment agreement.   |  |                                   |  |                         |                         |                         |                                      |  |
| Student Name – Print: Date: Date:  |  |                                   |  |                         |                         |                         |                                      |  |
| Butc.  |  |                                   |  |                         |                         |                         |                                      |  |







#### **Definitions**

- "Number of Students Who Began the Program" means the number of students who began a program who were scheduled to complete the program within 100% of the published program length within the reporting calendar year and excludes all students who cancelled during the cancellation period.
- "Students Available for Graduation" is the number of students who began the program minus the number of students who have died, been incarcerated, or been called to active military duty.
- "Number of On-time Graduates" is the number of students who completed the program within 100% of the published program length within the reporting calendar year.
- "On-time Completion Rate" is the number of on-time graduates divided by the number of students available for graduation.
- "150% Graduates" is the number of students who completed the program within 150% of the program length (includes on-time graduates).
- "150% Completion Rate" is the number of students who completed the program in the reported calendar year within 150% of the published program length, including on-time graduates, divided by the number of students available for graduation.
- "Graduates Available for Employment" means the number of graduates minus the number of graduates unavailable for employment.
- "Graduates Unavailable for Employment" means the graduates who, after graduation, die, become incarcerated, are called to active military duty, are international students that leave the United States or do not have a visa allowing employment in the United States, or are continuing their education in an accredited or bureau-approved postsecondary institution.
- "Graduates Employed in the Field" means graduates who beginning within six months after a student
  completes the applicable educational program are gainfully employed, whose employment has been
  reported, and for whom the institution has documented verification of employment. For occupations for
  which the state requires passing an examination, the six months period begins after the announcement of
  the examination results for the first examination available after a student completes an applicable
  educational program.
- "Placement Rate Employed in the Field" is calculated by dividing the number of graduates gainfully employed in the field by the number of graduates available for employment.
- "Number of Graduates Taking Exam" is the number of graduates who took the first available exam in the reported calendar year.
- "First Available Exam Date" is the date for the first available exam after a student completed a program.
- "Passage Rate" is calculated by dividing the number of graduates who passed the exam by the number of graduates who took the reported licensing exam.
- "Number Who Passed First Available Exam" is the number of graduates who took and passed the first available licensing exam after completing the program.
- "Salary" is as reported by graduate or graduate's employer.
- "No Salary Information Reported" is the number of graduates for whom, after making reasonable attempts, the school was not able to obtain salary information.





A written notice of withdrawal must be provided to Q International School as an intent to withdraw from the program in which the student has enrolled. Application fee, express mail fee and bank fees are non-refundable.

#### Tuition, Technology and Material Fee Refund

- If you cancel your enrollment prior to your scheduled orientation date, you will receive a 100% refund for the amount paid for tuition, technology, and material fee charges.
- If you cancel your enrollment on the first day of classes, you will receive a 100% refund of the amount paid for tuition, technology, and material fee charges.
- If you cancel your enrollment after the first day of classes or the seventh day after enrollment, whichever is later, and have not completed at least 60% of your program, you will be eligible for a refund based on a prorated calculation of the unused weeks of your program of study.
- If you withdraw your enrollment after completing at least 60% of your program of study, you will not be eligible for a refund.
- When determining the number of weeks completed, a partial week will be counted as a whole week, provided the student was present any time of the scheduled week.
- If Q International School cancels a program subsequent to your enrollment, all fees paid to the school will be refunded.
- Students who are dismissed from the program due to violations of Q International School's written
- disciplinary or attendance policies are eligible for a refund.
- If you have been absent for a maximum of 30 consecutive calendar days (excluding any scheduled breaks of Q International School), Q International School will automatically administratively withdraw you from the program and complete a refund calculation, processing any refunds to or on behalf of you.
- Refunds will be paid within 30 calendar days of the date of determination. The school will only pay refunds to the person or company from whom the funds originated.

- Homestay: A minimum of (14) days written notice and refunds will be provided for unused portion of your stay.
- Residence Club: Refunds will be determined according to each of the individual residence clubs.